# **BandFolio**

## Band Method Book 1

#### To the student:

Congratulations on your decision to join the band. I am sure that you will find it a rewarding and fun experience, and it may lead to a life-long love of playing music. If you listen carefully and follow the recommendations of your band director, you will be making beautiful music and having a lot of fun in a very short time.

The key to getting a good start in band is practice. Your band director will recommend how much time you should practice each day. In order to get the most out of your practice sessions you should:

- Warm up. your band director will recommend a procedure for preparing your body and your instrument to play.
- Set a goal for each practice session.
- Practice the hard sections first, and break them down into smaller parts. Then put the parts together.
- Play something fun at the end of each practice session.
- Practice every day.

By working together with your band director and your classmates, band will become the high point of your school day, and will lead to years of musical enjoyment.

Iim Evans



### Reference Page

#### The Musical Alphabet

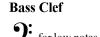
ABCDEF, &G.

These letters repeat over and over as needed. As you go through the letters, the notes sound higher.

Staff		

Five lines (and four spaces)


on which music is written





## Look up notes you don't know on the Grand Staff.

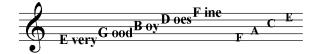
#### Pitches on the Grand Staff




<sup>\*</sup> Notes that go above and below the staff are written on ledger lines.

#### **Lines & Spaces**

Many people have memorized the notes of the staff this way.





### Basic rhythm concepts

#### Meter Signature

4 beats in a measure receives one beat

#### **Quarter note**

receives one beat in 4/4 meter signature

#### Quarter rest

receives one beat of silence in 4/4 meter signature

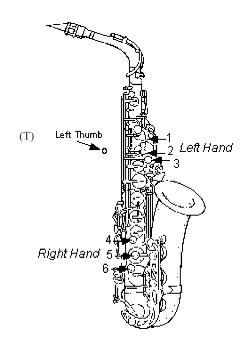
#### **Measures & Barlines**




the music between barlines is called a measure


## **Basic Fingering Chart**


Memorize all notes, fingerings, amd staff positions on this page
















#### Common Time

### Tenor Saxophone

e another way of writing the 4/4 meter signature










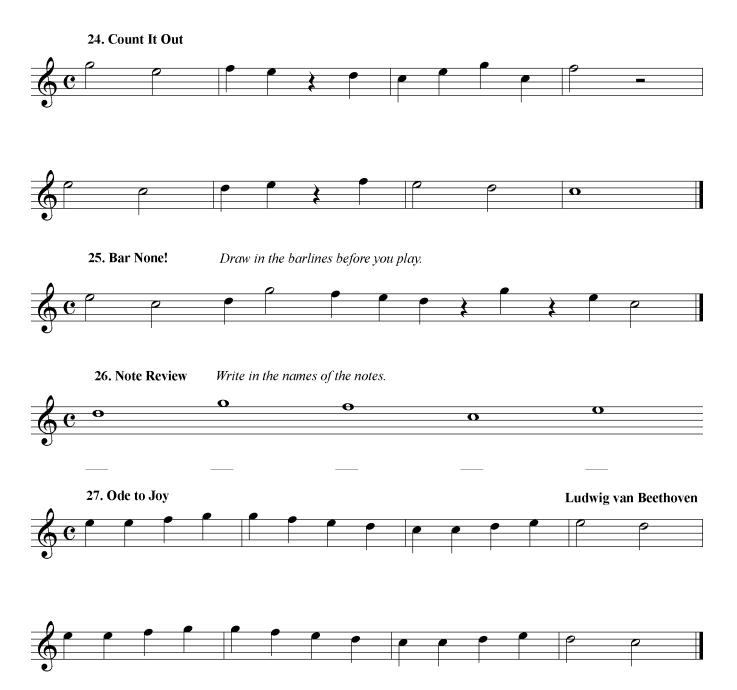




### Rhythm Review

Draw a line from the musical symbol to its name.

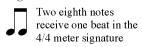












#### 33. Rhythm Study



count:

#### 34. Hot Cross Buns



#### 35. Farm Out!



#### 36. Eighth Note Challenge



#### 37. Asked & Answered





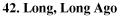
### **Special Holiday Concert Page**













#### 43. The Dotted Half Note



#### 44. Oh, Dear, What Can the Matter Be?




























### **Major Scales**

### Tenor Saxophone

Make sure that you are playing the exact pitch that is shown. If the

note name does not contain a sharp  $(\clubsuit)$ , or a flat  $(\clubsuit)$ , it is natural  $(\clubsuit)$ .











## **Rhythm Challenge**



